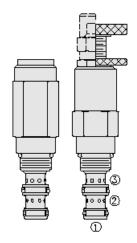


Overview



Description

CR08-38X is a screw-in, cartridge style, direct acting, bi-directional, poppet type hydraulic relief valve for use as a pressure limiting device in more demanding hydraulic circuits, requiring low hysteresis and low internal leakage.

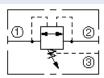
Operation

The valve blocks flow from port 1 to port 2 bi-directionaly with the spring chamber constantly drained at port 3. On attainment of a pre-determined pressure at either port 1 or port 2, the spring-opposed poppet is forced from its seat.

Features

- Adjustments cannot be backed out of the valve.
- Adjustments prohibit springs from going solid.
- · Hardened parts for long life.
- · Compact, industry-common size.

Symbol



Ratings

Pressure Ratings

Pressure rating 207 bar (3000 psi) - Note: Port 1 207 bar (3000 psi) - Note: Port 2 103 bar (1500 psi) - Note: Port 3

Proof pressure 448 bar (6500 psi)

Burst pressure

896 bar (13000 psi)

Reseat pressure

90% of crack pressure at 0.95 lpm (0.25 gpm)

Flow Ratings

Flow rating 30.3 lpm (8 gpm)

Maximum internal leakage 0.4 ml/min (8 drops/min) - Note: At 75% of crack pressure

Temperature Ratings

Operating fluid temperature -40 to 100 °C (-40 to 212 °F)
-26 to 204 °C (-15 to 400 °F)

- Note: With buna N seals
- Note: With fluorocarbon seals

Storage temperature $$-40\ to\ 70\ ^{\circ}C\ (-40\ to\ 160\ ^{\circ}F)$$ Ambient temperature $$-40\ to\ 70\ ^{\circ}C\ (-40\ to\ 160\ ^{\circ}F)$$

Operating Parameters

Fluids Mineral based or synthetic with lubricating properties

Fluid viscosity range 7.4 to 420 cSt

Maximum operating contamination 18/16/13 per ISO 4406

level

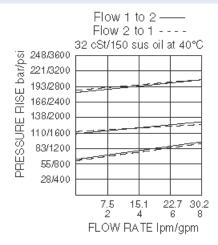
Properties

Unit weight	0.24 kg (0.54 lb)	- Note: "a"
S .	0.28 kg (0.61 lb)	- Note: "b"
	0.27 kg (0.60 lb)	- Note: "c"/"I"
	0.25 kg (0.56 lb)	- Note: "f"/"h"
Internal wetted surface area	159 cm ² (24.6 in ²)	- Note: "a"/"b"/"c"/"I"
	176 cm² (27.3 in²)	- Note: "f"/"h"

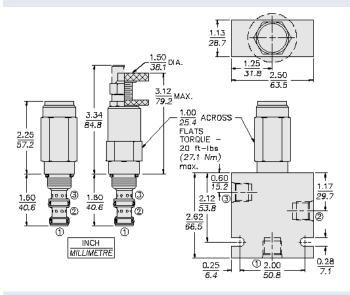
hydraforce.com 240CT2023 16:45 CR08-38



Performance



Dimensions



Installation Specifications

Cavity VC08-3

Cartridge installation torque 25.8 to 28.5 N-m (19 to 21 ft-lb)

47.5 N-m (35 ft-lb) - Note: Up to maximum of

H style plug torque 33.9.8 to 36.6 N-m (25 to 27 ft-lb)

Orientation restriction None

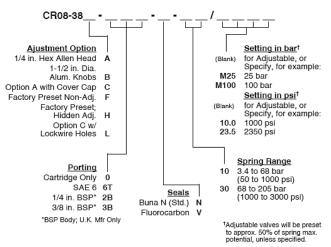
Accessories

Seal kit SK08-3X-BM - Note: X = seal option

Order Code

hydraforce.com 240CT2023 16:45 CR08-38





Model Options

CR08-38F-H-J-R/S

F Adjustment Option

CODE	DESCRIPTION
Α	1/4" Hex Allen Head
В	1-1/2" Diameter Aluminum Knob with Aluminum Lock Knob
С	1/4" Hex Allen Head with Cover Cap
F	Factory Preset Non-Adjustable
Н	Factory Preset Hidden Adjustment
L	1/4" Hex Allen Head with Cover Cap and Lockwire Holes

H Line Body

CODE	DESCRIPTION
0	No Body
4T	Aluminum SAE 4
6T	Aluminum SAE 6
6TD	Ductile Iron SAE 6
8TD	Ductile Iron SAE 8
3B	Aluminum BSPP 3/8" (3)
3BD	Ductile Iron BSPP 3/8" (3)

J Seal

CODE	DESCRIPTION
N	Buna-N
V	Fluorocarbon
Р	Polyurethane
U	PPDI Urethane

R Spring

CODE	DESCRIPTION
10	3.4 to 68 bar (50 to 1000 psi) Spring Range
30	68 to 205 bar (1000 to 3000 psi) Spring Range

S Setting

CODE DESCRIPTION



BI-DIRECTIONAL RELIEF VALVE POPPET TYPE



CODE	DESCRIPTION
MXXX	Spring Setting in XXX bar
XX	Spring Setting in XX psi (x 100)

hydraforce.com 240CT2023 16:45 CR08-38