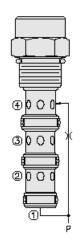


Overview



Description

A screw in, cartridge style pressure compensating element, intended for use with a remote fixed or variable orifice to yield a three port (bypass type), pressure compensated, flow-regulating hydraulic valve.

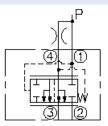
Operation

The EC12-40 maintains a constant flow rate from port 3 regardless of load pressure changes in the circuit downstream of port 3. The cartridge maintains a constant differential pressure from circuit point P to port 3 (see USA/SI symbol), thereby regulating the hydraulic flow rate between the two points in the circuit. The EC12-40 is a priority type regulator, delivering pump flow first to port 3, then bypassing excess to port 2. All ports maybe fully pressurized.

Features

- Hardened parts for long life.
- · Quiet, modulated response.
- · Cost-effective cavity.

Symbol



Ratings

Pressure Ratings

Pressure rating 240 bar (3500 psi)

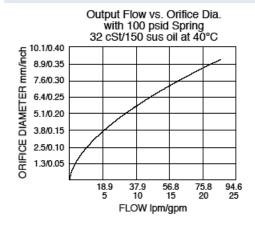
Flow Ratings

Inlet flow rating 120 lpm (32 gpm) - Note: Maximum

Regulated flow 80 lpm (21 gpm) - Note: Maximum, with spring 11 bar (160 psi)

Flow maintenance % - Note: From 7.57 to 75.7 lpm (2 to 20 gpm)

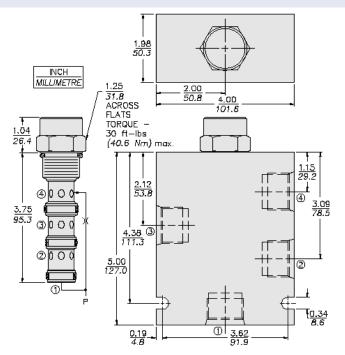
Performance



hydraforce.com 240CT2023 16:49 EC12-40

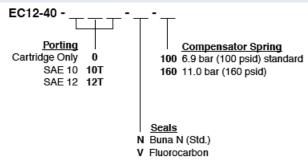


Dimensions





Order Code



Model Options

EC12-40-H-J-R

H Line Body

CODE	DESCRIPTION
0	No Body
10T	Aluminum SAE 10
12T	Aluminum SAE 12
12TD	Ductile Iron SAE 12
6B	Aluminum BSPP 3/4" (6)

J Seal

CODE	DESCRIPTION
N	Buna-N
V	Fluorocarbon
Р	Polyurethane
U	PPDI Urethane

R Compensator Spring

CODE	DESCRIPTION
60	60 Compensator Spring
75	75 Compensator Spring
100	100 Compensator Spring
160	160 Compensator Spring

hydraforce.com 240CT2023 16:49 EC12-40