

# **Overview**



## **Description**

The **ECDR-0203A** is a robust electronic driver for solenoid-operated proportional valves. Its 32-bit processor provides high calculating power. It has three inputs that are configurable to multiple settings ranging from digital to analog. Two PWM outputs with configurable frequency. A single CAN bus allows CANopen and SAE J1939 communication protocols. The red/green LED signal provides quick status check. The molded enclosure has a scratch-resistant finish.

ECDR-0203A is configured with HF-Impulse software: an easy to use, web-accessible configuration tool available as a free download at www.hydraforce.com/electronics. The ECDR-0203A controller can be used in a wide range of applications, including transmission controls, vehicle traction controls, joystick controls, and harvesting function controls. It can be specified for applications previously using the HydraForce EVDR7.

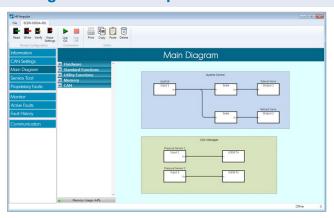
#### **Operation**

The controller accepts input from commonly available analog or SAE J1939 CAN/CANopen operator interface devices (joystick, potentiometer, sensors, etc.) The input signal drives the output current.

## **Diagnostic Features**

- Internal diagnostics make it possible to detect over/under voltage conditions and coil failure.
- Outputs have short-circuit protection.
- Supply voltage below 9 Vdc or above 32 Vdc will cause the controller to go to the safe mode of valve OFF and automatically resets.
- The red/green bi-color LED provides quick status check.

# **Configuration Example**



hydraforce.com 240CT2023 16:51 ECDR-0203A



# **Ratings**

#### **Electrical Parameters**

Power requirements 9 to 32 Vdc

Maximum current draw 4 A

#### **Processor and Memory**

Processor ARM 32-bit Cortexâ,,¢-M3 CPU, 72 MHz

Flash memory 128 kB RAM 32 kB

## **Properties**

Mating connectors Deutsch DT06-12SA

Diagnostic LED bi-color (red/green) LED

Environmental rating IP67

Operating temperature  $\hat{a} \in \text{``40 to 85 °C } (\hat{a} \in \text{``40 to 185 °F})$  Storage temperature  $\hat{a} \in \text{``40 to 85 °C } (\hat{a} \in \text{``40 to 185 °F})$ 

Unit weight 0.336 kg (0.8 lb)
Interface software HF-Impulse

Housing material Norylâ, ¢ glass-filled PPE/PPO

# 1/0

Number of inputs 3 Number of outputs 2

Voltage 0 to 5 Vdc 0 to 10 Vdc

Current 0 to 20 mA 4 to 20 mA

Resistive 0 to 6000 Ohm

Temperature ERT 120 (HydraForce temperature sensor)

Switch Switch to battery

Floating

Switch to ground

PWM 0 to 100% - **Note**: 60 to 5000 Hz

Frequency 60 to 10 000 Hz 4 to 2000 Hz 4 to 10 000 Hz

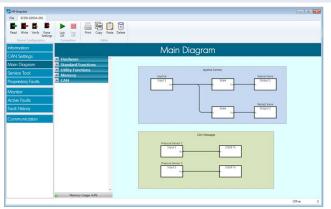
Current control 0 to 2000 mA

PWM control 0 to 100% - Note: Duty cycle

PWM frequency range 40 to 400 Hz

CAN Ports 1 CAN 2.0B - Note: SAE J1939

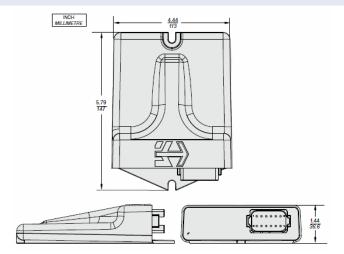
# **Configuration Example**



hydraforce.com 240CT2023 16:51 ECDR-0203A



# **Dimensions**



## To Order

Valve Driver Model ECDR-0203A: Part No. 4208230

Configuration Software for ECDR-0203A â€" HF-Impulse:Free download from <a href="www.hydraforce.com/electronics">www.hydraforce.com/electronics</a>.

Mating Connector Kit: Gray, Part No. 4001956

Test Harness: Part No. 4000307 (For testing and bench operation)

**USB-CAN Programming Adapter:** Kvaser Leaf Lite HS â€" Part No. 4000371, also available from www.kvaser.com

Temperature Sensor â€" ERT 120:Part No. 4206200

Mating Connector Kit for ERT 120 Temperature Sensor â€" Deutsch Model DTM06-2SPart No. 4001970

hydraforce.com 240CT2023 16:51 ECDR-0203A