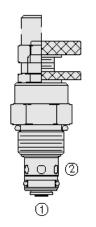


## **Overview**



### **Description**

A screw-in, cartridge style, variable orifice, hydraulic flow control valve with reverse flow check.

#### **Operation**

The FC10-21 valve increases its orifice value from fully closed to fully open with clockwise adjustment rotation.

#### **Features**

- · Adjustments cannot be backed out of the valve.
- · Desired settings may be locked down.
- Hardened parts for long life.
- Aluminum knob option.
- Positive shut-off.
- · Linear adjustment.
- Industry-common cavity.

#### **Symbol**



## **Ratings**

#### Pressure Ratings

Pressure rating 241 bar (3500 psi)
Proof pressure 345 bar (5000 psi)
Burst pressure 896 bar (13000 psi)

#### Flow Ratings

Flow rating 57 lpm (15 gpm) - **Note**: At fully open (2 turns) 5.5 bar (80 psi)

Maximum internal leakage 0.5 ml/min (10 drops/min)

#### Temperature Ratings

Operating fluid temperature

-40 to 100 °C (-40 to 212 °F)

-26 to 204 °C (-15 to 400 °F)

-54 to 107 °C (-65 to 225 °F)

-40 to 100 °C (-40 to 212 °F)

-54 to 107 °C (-65 to 225 °F)

-54 to 107 °C (-65 to 225 °F)

-55 to 107 °C (-65 to 225 °F)

Storage temperature -40 to 70 °C (-40 to 160 °F) Ambient temperature -40 to 70 °C (-40 to 160 °F)

## **Operating Parameters**

Fluids Mineral based or synthetic hydraulic fluid with lubricating properties

Fluid viscosity range 7.4 to 420 cSt

Maximum operating contamination 18/16/13 per ISO 4406

level

## **Properties**

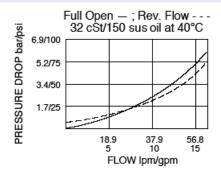
Adjustment torque 0.34 N-m (3 in-lb) - Note: At 7 bar (100 psi) - Note: At 207 bar (3000 psi)

Unit weight 0.16 kg (0.35 lb) - Note: Option A

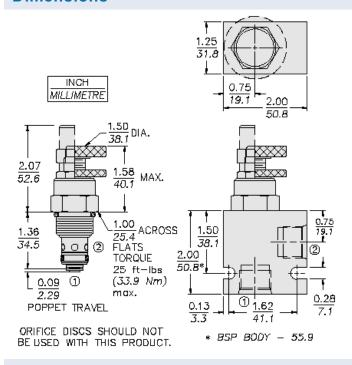
Internal wetted surface area 95.8 cm<sup>2</sup> (14.85 in<sup>2</sup>)

hydraforce.com 240CT2023 16:47 FC10-21

# **Performance**



# **Dimensions**



# **Installation Specifications**

Cavity VC10-2A

Cartridge installation torque 33 to 35 N-m (24 to 26 ft-lb)

Orientation restriction None

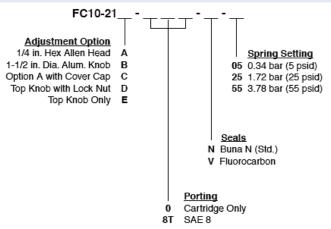
## **Accessories**

Seal kit SK10-2X-M - Note: X = seal option

hydraforce.com 240CT2023 16:47 FC10-21



# **Order Code**



# **Model Options**

FC10-21F-H-J-R

# F Adjustment Option

CODE	DESCRIPTION
Α	1/4" Hex Allen Head
В	1-1/2" Diameter Aluminum Knob with Aluminum Lock Knob
С	1/4" Hex Allen Head with Cover Cap
D	1-1/2" Diameter Aluminum Knob with Lock Nut
E	1-1/2" Diameter Aluminum Knob Only

# **H Line Body**

CODE	DESCRIPTION
0	No Body
6T	Aluminum SAE 6
8T	Aluminum SAE 8
6TD	Ductile Iron SAE 6
8TD	Ductile Iron SAE 8
2B	Aluminum BSPP 1/4" (2)
3B	Aluminum BSPP 3/8" (3)
4B	Aluminum BSPP 1/2" (4)
4BD	Ductile Iron BSPP 1/2" (4)

#### J Seal

CODE	DESCRIPTION
N	Buna-N
V	Fluorocarbon
Р	Polyurethane
U	PPDI Urethane

# **R Spring Options**

CODE	DESCRIPTION
05	5 psi
25	25 psi
55	55 psi

hydraforce.com 240CT2023 16:47 FC10-21