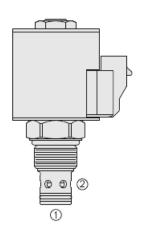


Overview



Description

The hsp12-20xx is a high pressure 2-way, piloted, poppet-type, proportional, normally closed screw-in hydraulic cartridge valve designed for low leakage blocking in load holding applications.

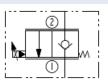
Operation

When de-energized, the hsp12-20xx blocks flow from ports 2 to 1. In this mode the cartridge will allow flow from ports 1 to 2 after overcoming the spring forces (see performance graph). When energized, the valve will allow flow proportional to the applied current from ports 2 to 1 while severely restricting flow from ports 1 to 2.

Manual Override Operation

For normal operation (de-energized) the manual override button must be fully rotated clockwise. To shift the valve manually, rotate the manual override button counterclockwise. The manual override features is intended for emergency use, not for continuous-duty operation.

Symbol



Features

- · Continuous-duty rated coil.
- · Efficient wet-armature construction.
- Waterproof E-Coils rated up to IP69K.
- · Linear metering and manual override options.
- All HyPerformanceâ, ¢ products are tested to NFPA specification T2.6.1.
- o and are tested at a verification level of 90% and an assurance of 99%.

Ratings

Pressure Ratings

350 bar (5075 psi) Pressure rating 420 bar (6090 psi) - Note: (10% cycle life) 690 bar (10000 psi) Proof pressure 1380 bar (20000 psi) Burst pressure

Flow Ratings

- Note: With compensation 11.0 bar (160 psi) 84.3 lpm (22.3 gpm) Flow rating 60.7 lpm (16 gpm) - Note: With compensation 5.5 bar (80 psi) 7 drops/min - Note: With 350 bar (5075 psi) at port 2 Maximum internal leakage

Other Ratings

One million cycles Cycle life

Temperature Ratings		
Operating fluid temperature	-40 to 100 °C (-40 to 212 °F) -26 to 204 °C (-15 to 400 °F) -54 to 107 °C (-65 to 225 °F)	Note: With buna N sealsNote: With fluorocarbon sealsNote: With urethane seals
Storage temperature	-40 to 70 °C (-40 to 160 °F)	
Ambient temperature	-40 to 90 °C (-40 to 194 °F)	

Operating Parameters

Mineral based or synthetic hydraulic fluid with lubricating properties Fluids

7.4 to 420 cSt Fluid viscosity range Maximum operating contamination 18/16/13 per ISO 4406

level

Properties


0.27 kg (0.59 lb) - Note: (without coil and nut) Unit weight


Internal wetted surface area 168 cm² (26 in²)


HSP12-20 24OCT2023 16:46 hydraforce.com





Performance




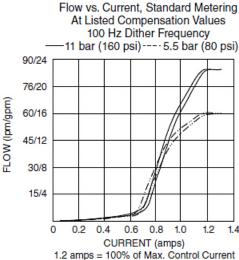




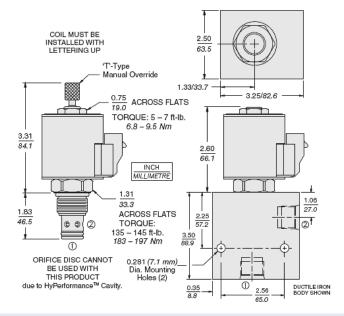








Dimensions



Installation Specifications

Cavity HVC12-2

Cartridge installation torque 183 to 197 N-m (135 to 145 ft-lb) - Note: Steel/ductile iron cavity

122 to 136 N-m (90 to 100 ft-lb) - **Note**: Aluminum cavity

Orientation restriction None

Accessories

Seal kit

SK12-2N-T
SK12-2V-T
SK12-2U-0

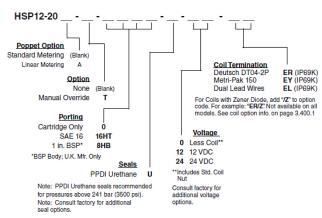
- Note: Buna N
- Note: Fluorocarbon
- Note: Urethane

Order Code

hydraforce.com 240CT2023 16:46 HSP12-20

hydraforce.com





Model Options

HSP12-20DE-H-J-L

D Poppet Metering

CODE	DESCRIPTION
Α	Linear Poppet Metering
BLANK	Standard Poppet Metering

E Manual Override

CODE	DESCRIPTION
BLANK	NONE
Т	Variable Position Override, Red Knurled Knob

H Line Body

CODE	DESCRIPTION
0	No Body
12HT	Ductile Iron SAE 12

J Seal

CODE	DESCRIPTION
N	Buna-N
V	Fluorocarbon
U	PPDI Urethane

L Coil

CODE	DESCRIPTION
0	No Coil
10EL	10 VDC, E-Coil, Dual Lead Wires
10ER	10 VDC, E-Coil, Deutsch
12EG	12 VDC, E-Coil, DIN 43650
12EJ	12 VDC, E-Coil, AMP Jr.
12EL	12 VDC, E-Coil, Dual Lead Wires, 18 inches long
12EL/36	12 VDC, E-Coil, Dual Lead Wires, 36 inches long
12ER	12 VDC, E-Coil, Deutsch
12EY	12 VDC, E-Coil, Metri-Pack 150
20ER	20 VDC, E-Coil, Deutsch
24EG	24 VDC, E-Coil, DIN 43650

hydraforce.com 240CT2023 16:46 HSP12-20



CODE	DESCRIPTION
24EJ	24 VDC, E-Coil, AMP Jr.
24EL	24 VDC, E-Coil, Dual Lead Wires, 18 inches long
24EL/36	24 VDC, E-Coil, Dual Lead Wires, 36 inches long
24ER	24 VDC, E-Coil, Deutsch
24EY	24 VDC, E-Coil, Metri-Pack 150