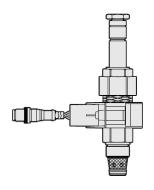


Overview



Description

A solenoid-operated, 2 port, normally closed, direct-acting, spool-type, screw in hydraulic cartridge valve, designed to operate as a bidirectional blocking valve.

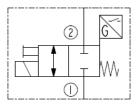
Operation

When de-energized, the SV10-P24 blocks flow in both directions, when energized, the cartridges spool shifts to open the bidirectional flow path.

Features

- Integral position sensor indicates when valve is shifted.
- · Continuous-duty rated coil.
- · Hardened seat for long life and low leakage.
- · Optional coil voltages and terminations.
- · Efficient wet-armature construction.
- · Cartridges are voltage interchangeable.
- · Waterproof E-Coils rated up to IP69K.
- Unitized, molded coil design.
- 960 hour salt-spray rated solenoid tubes and coils.

Symbol



Ratings

Ρ	r	е	s	s	u	r	е	Ratir	ngs	s

207 bar (3000 psi) Pressure rating 345 bar (5000 psi) Proof pressure 827 bar (12000 psi) Burst pressure

Flow Ratings

37.9 lpm (10 gpm) Flow rating

Maximum internal leakage 82 ml/min (5 in3/min) - Note: At 207 bar (3000 psi)

0.1 lpm (0.02 gpm) - Note: Typical flow (leakage) in transition at 207 bar (3000 psi). (see "Flow vs % Valve Shift" graph for flow in transition from valve

close to valve open).

Other Ratings

55 ms - Note: Pull-in. Response times measured per NFPA/T3.5.30-2008 *Inlet pressure at port 2 is 207 bar (3000 psi) *Valve oriented vertically and Response

purged of air

46 sec - Note: Drop-out. Response times measured per NFPA/T3.5.30-2008 *Inlet pressure at port 2 is 207 bar (3000 psi) *Valve oriented vertically and

purged of air

10.2 Vdc - Note: 12Vdc coil Minimum pull-in voltage

Temperature Ratings

Storage temperature

-40 to 100 °C (-40 to 212 °F) - Note: With buna N seals Operating fluid temperature -26 to 204 °C (-15 to 400 °F) - Note: With fluorocarbon seals *See Position

sensor operating temperature*

-54 to 107 °C (-65 to 225 °F)

- Note: With urethane seals *See Position

sensor operating temperature*

-40 to 70 °C (-40 to 160 °F)

-40 to 70 °C (-40 to 160 °F) Ambient temperature

-40 to 110 °C (-40 to 230 °F) Position sensor operating

Note: Sensor element operating temperature limits the operating temperature of the entire assembly temperature

SV10-P24A 24OCT2023 16:49 hydraforce.com



Operating Parameters

Mineral based or synthetic hydraulic fluid with lubricating properties Fluids

7.4 to 420 cSt Fluid viscosity range

Maximum operating contamination 20/18/14 per ISO 4406

level

Position Sensor Specifications

Electrical Parameters

9 to 32 Vdc - Note: Vcc Supply voltage

Output voltage with target present Vcc

40 to 65 mA - Note: For Vcc up to 32 Vdc Output clamp current

Ratings

±8 kV - Note: Air discharge **ESD**

- Note: From 400 MHz to 2 GHz **EMI** 30 V/m

IP67 IP rating

10 G - Note: 10 to 2000 Hz sinosudial Vibration 50 G - Note: 11 ms, half-wave sinosudial Mechanical shock

-40 to 110 °C (-40 to 230 °F) - Note: Sensor element operating temperature Position sensor operating

limits the operating temperature of the entire assembly temperature

Properties

Deutsch DT04-4P - Note: Option N3 (dual output) Connector

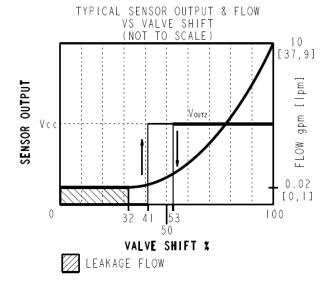
- Note: Option M3 (dual output)

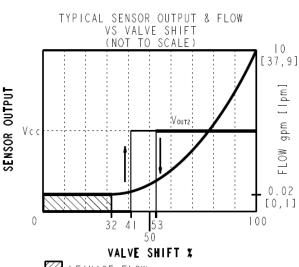
Properties

0.49 kg (1.08 lb) - Note: Cartridge Unit weight

215 cm² (34.4 in²) Internal wetted surface area

Performance



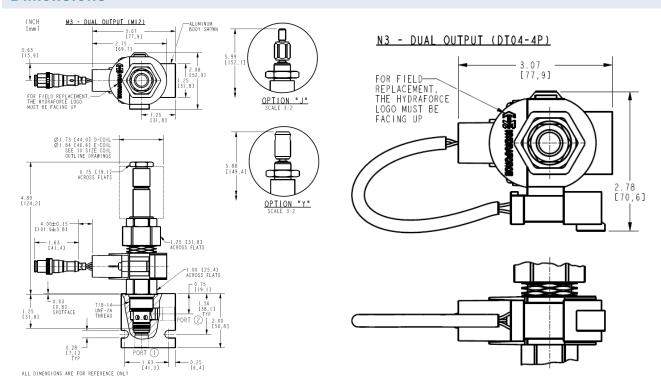


LEAKAGE FLOW

SV10-P24A 24OCT2023 16:49 hydraforce.com

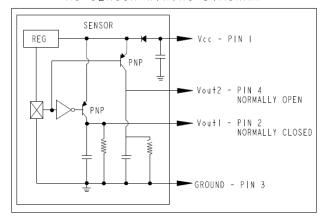


Dimensions

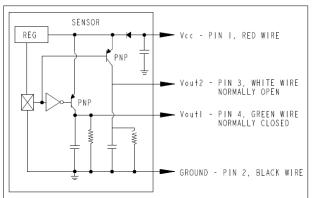


Wiring Diagrams

M3 SENSOR WIRING DIAGRAM



N3 SENSOR WIRING DIAGRAM



Installation Specifications

Cavity VC10-2

Cartridge installation torque 32.5 to 35.3 N-m (24 to 26 ft-lb)
Coil nut torque 6.8 to 9.5 N-m (5 to 7 ft-lb)

Orientation restriction None

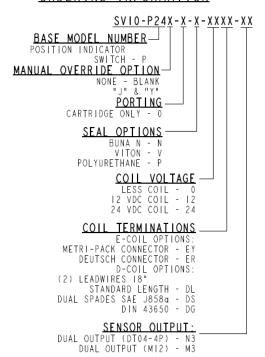
Accessories

Seal kit SK10-2X-M - Note: X = Seal option

Order Code



ORDERING INFORMATION



POSITION	CODE	DESCRIPTION
		SV10-P24EG-H-J-L-M
Е		Manual Override
E	BLANK	NONE
E	М	Two Position Override, Red Knurled Knob
G		Screen
G	BLANK	NONE
G	S	100 Mesh Screen
Н		Line Body
Н	0	No Body
Н	6T	Aluminum SAE 6
Н	8T	Aluminum SAE 8
Н	6TD	Ductile Iron SAE 6
Н	8TD	Ductile Iron SAE 8
Н	2B	Aluminum BSPP 1/4" (2)
Н	3B	Aluminum BSPP 3/8" (3)
Н	4B	Aluminum BSPP 1/2" (4)
Н	4BD	Ductile Iron BSPP 1/2" (4)
J		Seal
J	N	Buna-N
J	V	Fluorocarbon
J	Р	Polyurethane
J	U	PPDI Urethane
L		Coil
L	0	No Coil
L	10DG	10 VDC, D-Coil, DIN 43650



SOLENOID CARTRIDGE VALVE SPOOL, 2 PORT, NORMALLY CLOSED WITH INTEGRAL POSITION SENSOR



POSITION	CODE	DESCRIPTION
L	10DL	10 VDC, D-Coil, Dual Lead Wires
L	10DR/D	10 VDC, D-Coil, Deutsch with Diode
L	10DS	10 VDC, D-Coil, Dual Spade
L	10EL	10 VDC, E-Coil, Dual Lead Wires
L	10ER	10 VDC, E-Coil, Deutsch
L	10ER/Z	10 VDC, E-Coil, Deutsch with Zener Diode
L	12DG	12 VDC, D-Coil, DIN 43650
L	12DL	12 VDC, D-Coil, Dual Lead Wires, 18 inches long
L	12DL/36	12 VDC, D-Coil, Dual Lead Wires, 36 inches long
L	12DL/W	12 VDC, D-Coil, Dual Lead Wires with Weatherpak
L	12DL/W/D	12 VDC, D-Coil, Dual Lead Wires with Weatherpak with Diode
L	12DR	12 VDC, D-Coil, Deutsch
L	12DR/D	12 VDC, D-Coil, Deutsch with Diode
L	12DR/Z	12 VDC, D-Coil, Deutsch with Zener Diode
L	12DS	12 VDC, D-Coil, Dual Spade
L	12EG	12 VDC, E-Coil, DIN 43650
L	12EJ	12 VDC, E-Coil, AMP Jr.
L	12EL	12 VDC, E-Coil, Dual Lead Wires, 18 inches long
L	12EL/36	12 VDC, E-Coil, Dual Lead Wires, 36 inches long
L	12EL/W/Z	12 VDC, E-Coil, Dual Lead Wires with WeatherPak and Zener Diode
L	12EL/Z	12 VDC, E-Coil, Dual Lead Wires with Zener Diode
L	12ER	12 VDC, E-Coil, Deutsch
L	12ER/Z	12 VDC, E-Coil, Deutsch with Zener Diode
L	12EY	12 VDC, E-Coil, Metri-Pack 150
L	12EY/Z	12 VDC, E-Coil, Metri-Pack 150 with Zener Diode
L	20DR/D	20 VDC, D-Coil, Deutsch with Diode
L	20DS	20 VDC, D-Coil, Dual Spade
L	20ER	20 VDC, E-Coil, Deutsch
L	24AG	24 VDC, D-Coil, DIN 43650
L	24AP	24 VDC, D-Coil, 1/2" Conduit and Dual Lead Wires
L	24DG	24 VDC, D-Coil, DIN 43650
L	24DL	24 VDC, D-Coil, Dual Lead Wires
L	24DL/W	24 VDC, D-Coil, Dual Lead Wires with Weatherpak
L	24DL/W/D	24 VDC, D-Coil, Dual Lead Wires with Weatherpak with Diode
L	24DP	24 VDC, D-Coil, 1/2" Conduit and Dual Lead Wires
L	24DR	24 VDC, D-Coil, Deutsch
L	24DR/D	24 VDC, D-Coil, Deutsch with Diode
L	24DS	24 VDC, D-Coil, Dual Spade
L	24EG	24 VDC, E-Coil, DIN 43650
L	24EJ	24 VDC, E-Coil, AMP Jr.
L	24EL	24 VDC, E-Coil, Dual Lead Wires, 18 inches long
L	24EL/36	24 VDC, E-Coil, Dual Lead Wires, 36 inches long
L	24EL/W/Z	24 VDC, E-Coil, Dual Lead Wires with WeatherPak and Zener Diode
L	24 EL/ VV/ Z	24 VDC, E-COII, Duai Leau Wiles with Weather Pak and Zener Diode



SOLENOID CARTRIDGE VALVE SPOOL, 2 PORT, NORMALLY CLOSED WITH INTEGRAL POSITION SENSOR



POSITION	CODE	DESCRIPTION
L	24ER	24 VDC, E-Coil, Deutsch
L	24ER/Z	24 VDC, E-Coil, Deutsch with Zener Diode
L	24EY	24 VDC, E-Coil, Metri-Pack 150
L	24EY/Z	24 VDC, E-Coil, Metri-Pack 150 with Zener Diode
L	36DS	36 VDC, D-Coil, Dual Spade
L	115AG	115 VAC, D-Coil, DIN 43650
L	115AP	115 VAC, D-Coil, 1/2" Conduit and Dual Lead Wires
L	230AG	230 VAC, D-Coil, DIN 43650
L	230AP	230 VAC, D-Coil, 1/2" Conduit and Dual Lead Wires
M		Position Sensor Termination
М	BLANK	No Position Sensor
М	M3	Neutral Sense, M12-4P, Dual Output NC/NO
М	N3	Neutral Sense, DT04-4P, Dual Output NC/NO