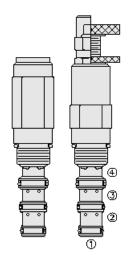


Overview



Description

The UP10-40X is a screw in, cartridge style, remote sequence, pilot unloading valve, with optional fixed unload/reload pressure ratios of 60%, 70%, or 80% for use in accumulator type hydraulic systems.

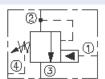
Operation

In its steady state, the UP10-40X blocks flow from port 2 to port 3. On attainment of a predetermined pressure at port 1, the spool shifts to allow flow from port 2 to port 3. The spring chamber is vented to port 4. If pressure at port 1 drops to a level below the ratio established reload value, the valve will close, blocking flow from port 2 to port 3.

Features

- Adjustments cannot be backed out of the valve.
- · Adjustments prohibit springs from going solid.
- · Hardened precision spool and cage for long life.
- · Industry-common size.

Symbol



Ratings

Pressure Ratings

206.8 bar (3000 psi) - Note: Port 1, port 2, port 3 Pressure rating

68.9 bar (1000 psi) - Note: Port 4

482.6 bar (7000 psi) Proof pressure 965.3 bar (14000 psi) Burst pressure

68.9 to 206.8 bar (1000 to 3000 psi) Pressure setting

Loading and unloading pressure

3.8 lpm (1 gpm) ratio 206.8 bar (3000 psi)

Flow Ratings

3.8 lpm (1 gpm) Flow rating

0.1 ml/min (2 drops/min) - Note: From port 1 to 2 at max pressure Maximum internal leakage

Temperature Ratings

-40 to 100 °C (-40 to 212 °F) -26 to 204 °C (-15 to 400 °F) - Note: With buna N seals Operating fluid temperature - Note: With fluorocarbon seals

-40 to 70 °C (-40 to 160 °F) Storage temperature -40 to 70 °C (-40 to 160 °F) Ambient temperature

Other Ratings

UP10-40X gup10-40x type iii clear zinc plating 960 hr salt spray per ASTM b633 per ASTM b117 Corrosion protection

Operating Parameters

Mineral based or synthetic fluid with lubricating properties Fluids

7.4 to 420 cSt Fluid viscosity range

Maximum operating contamination 20/18/14 per ISO 4406

level

UP10-40 24OCT2023 16:45 hydraforce.com

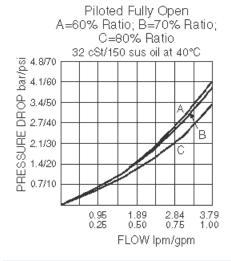


Properties

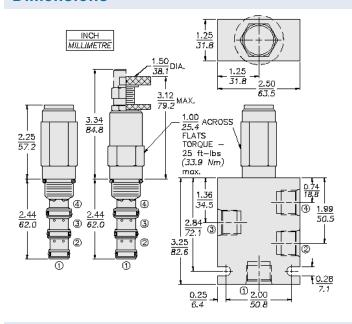
Unit weight 0.27 kg (0.64 lb) - Note: A 0.29 kg (0.69 lb) - Note: B 0.31 kg (0.74 lb) - Note: C l 0.26 kg (0.62 lb) - Note: F h

Internal wetted surface area 207 cm 2 (32.1 in 2) - Note: A b c I 216 cm 2 (33.5 in 2) - Note: F h

Performance



Dimensions



Installation Specifications

Cavity VC10-4

Cartridge installation torque 32.5 to 35.3 N-m (24 to 26 ft-lb)

H style plug torque 33.9 N-m (25 ft-lb)

Orientation restriction None

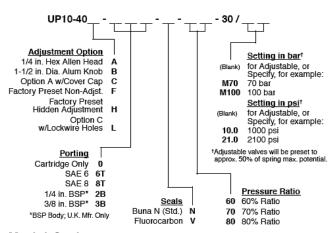
Accessories

Seal kit SK10-4X-BBM - Note: X=seal option

Order Code

hydraforce.com 240CT2023 16:45 UP10-40





Model Options

UP10-40F-H-J-NR/S

F Adjustment Option

CODE	DESCRIPTION
Α	1/4" Hex Allen Head
В	1-1/2" Diameter Aluminum Knob with Aluminum Lock Knob
С	1/4" Hex Allen Head with Cover Cap
F	Factory Preset Non-Adjustable
Н	Factory Preset Hidden Adjustment
L	1/4" Hex Allen Head with Cover Cap and Lockwire Holes

H Line Body

CODE	DESCRIPTION
0	No Body
6T	Aluminum SAE 6
8T	Aluminum SAE 8
6TD	Ductile Iron SAE 6

J Seal

CODE	DESCRIPTION
N	Buna-N
V	Fluorocarbon
Р	Polyurethane
U	PPDI Urethane

N Ratio

CODE	DESCRIPTION
60	60% Ratio
70	70% Ratio
80	80% Ratio

R Spring

CODE	DESCRIPTION
30	68.9 to 206.8 bar (1000 to 3000 psi) Spring Range

S Setting

hydraforce.com 240CT2023 16:45 UP10-40

PRESSURE UNLOADING VALVE



CODE	DESCRIPTION
MXXX	Spring Setting in XXX bar
XX	Spring Setting in XX psi (x 100)

hydraforce.com 240CT2023 16:45 UP10-40